



SilentDrive Pro

Re-order code: MR855EVO



DOOR TYPES: residential rolling garage doors **DOOR SIZE:** up to 18m²

Key Benefits



Equipped with automatic force sensing, with each operation the garage door opener monitors and adjusts the force needed to open your garage door.

Manual Release

In case of power failure you can simply activate the manual release to open your garage door.

*when compared to other available products **conditions apply





Two channel wireless wall button F138M


Merlin Weight bar

SPECIFICATIONS

- 24V DC motor with thermal overload protection
- Input voltage: 240V AC
- Rated door area up to 18m²
- Drum rotations: 4.5
- Max door weight: up to 120kg
- Max peak pulling force: 550 N
- Minimum side room 45mm
- 433.30, 434.54, 433.92 MHz AM radio with Security+2.0 encrypted rolling code technology.
- Up to 64 memory registers
- Garage illumination: New LED lighting
- Noise rating 1M : 59DB

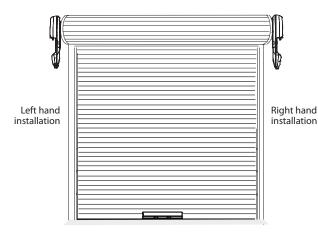
SilentDrive Pro





Door height: 4.5m, 3.0m Door width: 4.0m, 6.0m Single dwelling, max door weight: up to 120kg

TYPICAL INSTALLATION




OPTIONAL ACCESSORIES



Merlin+2.0

Wall or visor mounted three channel transmitter E943M



single channel transmitter E940M



3 channel mini transmitter E945M



Wireless keypad E840M



Protector system safety beam sensors 774ANZ



The World's Largest Manufacturer of Garage Door Openers

Australia Phone: 1800 638 234 Fax: 1800 888 121 Web: gomerlin.com.au New Zealand Phone: 0800 653 667 Fax: 0800 653 663 Web: gomerlin.co.nz

[™] Trademark of The Chamberlain Group, Inc. [®] Registered Trademark of the Chamberlain Group, Inc. © 2017 The Chamberlain Group, Inc.

13 second (based on a 2

Minimum distance from edge of curtain to edge of door bracket 45 mm

95 mm

DOOR SPECIFICATIONS

13 seconds

Maximum lifting under spring tension = 20kg
Suitable for steel spring balanced doors

DOOR OPENING AND CLOSING TIMES



13 seconds (based on a 2.3m high door)

P